



### 1 Label the clothing items.

blouse boots coat gloves hat jacket sandals scarf shorts sunglasses











sandals











Listen and check your answers. 🕠

# COO! Language

2 Listen and follow along. 🔱





Role-play the dialogues.

# 3 Complete the sentences with This or That.



1. \_\_\_\_\_ is her skirt.



\_\_\_\_\_ 2. \_\_\_\_ is his shirt.

# 4 Write what the characters are saying. Use *This* or *That*.









-			
- 1			
- 1			
- 1			

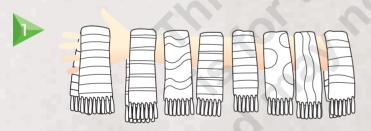
- 2.
- 3.
- 4.\_\_\_\_



Compare your answers with a friend.

Student A: Those shorts are green.
Student B: Yes.

### 2 Write These or Those.



These scarves are green.





are black.

These / Those

are red.

These sunglasses

Those sunglasses

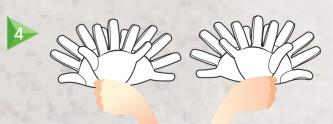


\_\_\_\_\_ jackets are orange.





coats are gray.



gloves are purple.

Color the clothing items.



1 Look and mark (v or x) the clothing items that appear in the story.











2 Listen and follow the story. Shopping for a Vacation











- Circle the answers.
  - 1. Nigel / Tracy likes the sandals.
  - 2. Nigel / Tracy doesn't like the T-shirt.
  - 3. Nigel / Tracy is going on vacation.



# 3 Read and circle the clothing items for Robin's vacation.

My name's Robin. I'm preparing the clothes for my vacation. Look! My bag is red. Red is my favorite color. These are my favorite T-shirts. They're purple. Those are my favorite shorts. They're green. And this is my favorite cap. It's yellow.



4 Describe your clothes for your next vacation.

My bag is \_\_\_\_\_\_. These are my favorite \_\_\_\_\_. They are \_\_\_\_\_.

This is my \_\_\_\_\_\_. It is \_\_\_\_\_\_.

Draw the clothes.



# 1 Listen and number the scenes. 605










2 Listen and complete the song. @6					
blouse blue blue boots coat Jazz red shorts you					
Clothes Jazz					
My sweater's <u>red</u> ,					
My is black.					
My scarf is, And so is my hat.					
My T-shirt's orange and my					
are, too.					
My are brown,					
My shoes are new.					
Colors for clothes, now jazz with me.					
with me, now dance with me.					
My is white, your jeans are					
So cool for me, so cool for!					
.5 .00					
Sing "Clothes Jazz." (1)					
Write a new verse for the song. 07					
Colors for clothes, now jazz with me.					
Jazz with me, now dance with me.					
My is,					
your are					
So cool for me, so cool for you!					




Unit 1

#### 2 Complete what the children say.

That This These Those





#### 3 Number the sentences.

Yes, it is. Thanks!

Sam, this is your notebook.

You're welcome.



# 4 Read the sentences and color the corresponding circles.

I can name ten new clothing items.

I can use this, these, that, and those.

I can say *Thank you* and *You're welcome*.



Be cool! When you get dressed in the morning, say the names of the clothes.



Good job! You've finished Unit 1.

